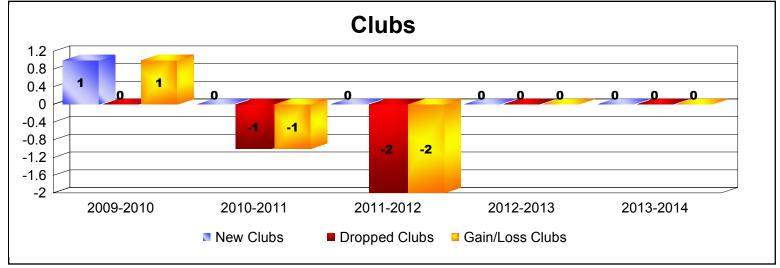
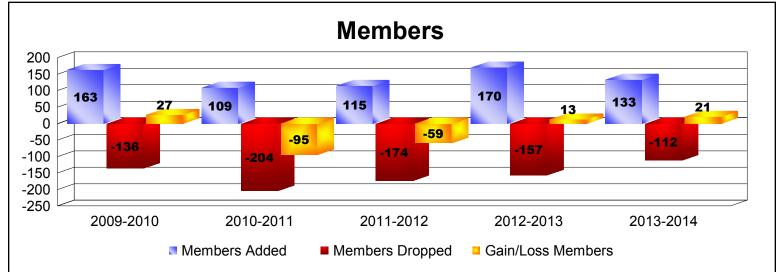
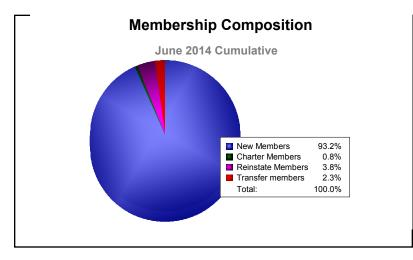
District 44 N

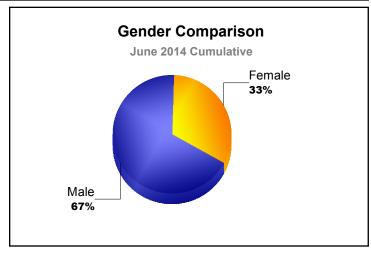
As of June 2014 Cumulative

Year	New Clubs	Dropped Clubs	Gain/ Loss Clubs	New Members	Charter Members	Reinstate Members	Transfer Members	Total Member Added	Total Members Dropped	Gain/ Loss Members
2009-2010	1	0	1	125	27	8	3	163	-136	27
2010-2011	0	-1	-1	99	0	7	3	109	-204	-95
2011-2012	0	-2	-2	103	0	10	2	115	-174	-59
2012-2013	0	0	0	161	0	6	3	170	-157	13
2013-2014	0	0	0	124	1	5	3	133	-112	21
Average	0	-1	0	122	6	7	3	138	-157	-19









MBR0065 Page 1 of 1 9/2/2014 12:29:00PM